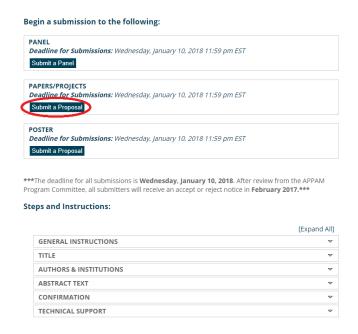
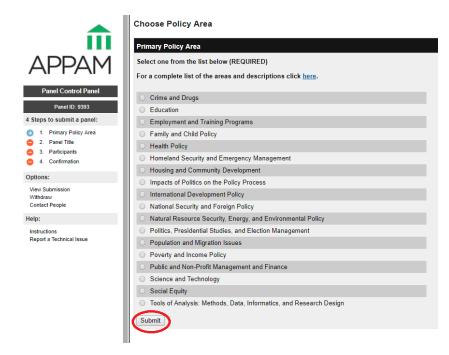


APPAM 2019 Regional Student Conferences Paper Submission Instructions

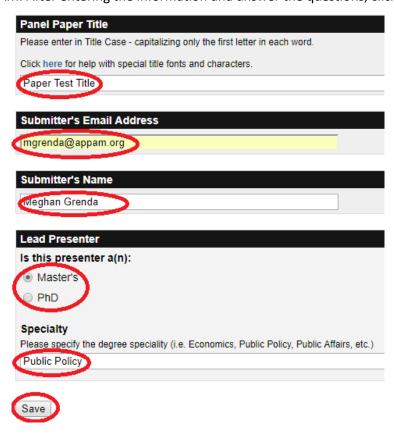
1. Open the Call for Proposals Page: Click 'Submit a Proposal' under 'PAPERS/PROJECTS'



2. **Primary Policy Area:** You will be asked to select a policy area. You may only select one area for submission. After selecting the appropriate area, click 'Submit' at the bottom of the screen.



3. Paper/Project Title: You will be asked to enter your paper/project title, email address, your name, your degree program, and specialty. Please note that all communications from APPAM regarding this paper will only be sent to the email address provided as 'Submitter's Email Address'. No other authors from the paper submission will receive communications from APPAM. After entering the information and answer the questions, click 'Save'.



4. **Author** – You will need to enter the author's information of the paper/project. To enter an author (this is usually you), enter the last name or email address into the fields provided and select 'Search.'

Search for a person

This is where you may add the authors of your submission. There may be unlimited author to be the Presenting Author and/or the Contact Person for the submission. T Use the search function below to find a name and contact information in the databa database to see if that name and contact information have already been entered.

- · The search is not case sensitive and returns only exact matches
- · Do not use wildcard characters such as *
- · You may use special (accented) characters
- . If the name is not found, enter it in the data entry form that appears below



From the search results, either select an individual from the results or 'Not Found' if the individual does not appear in the search, then click 'Select. If you selected 'Not Found', you will have to opportunity to enter information for them.



As you select they author, they will all show on the screen like below. Please indicate if this is person is a.) the presenting author and/or b.) the contact person. In most instances this will be the same person.


From there, select 'Abstract Text' to enter your abstract.

Instructions

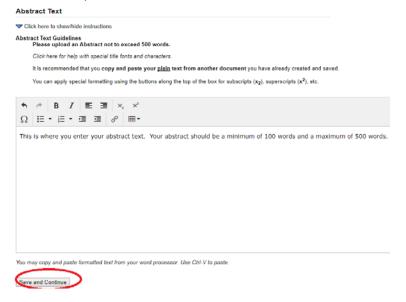
Please indicate only one person who will present the paper/project at the conference and one person as the contact person. The c

Please note that the presenter and contact people can be changed at any time before the submission deadline of Wednesday, Jan

Click on the "Add new person" button to add each author. Once all authors have been added select which author will serve as the same person, but this is not required.



Once you have entered your abstract text, select 'Save and Continue."



5. **Confirmation:** You will have the opportunity to review your paper submission. Please ensure that all the information listed is correct. When finished, click 'Conclude Submission' at the bottom of the screen to receive your submission confirmation.

Please Check Your Paper One More Time.

Then scroll all the way down to the bottom of this page and click "Conclude Submission".

Title

Meg Grenda, APPAM

Abstract Text:

This is where you enter your abstract text. Your abstract should be a minimum of 100 words and a maximum of 500 w aaaaa

Submitter's E-mail Address: mgrenda@appam.org

Submitter's Name: Meghan Grenda

Primary Policy Area: Social Equity

This presenter is a(n): Master's

Degree speciality: Public Policy

Presenting Author
Contact Person
Meghan Cronda

Meghan Grenda

APPAM

Phone Number:

E-mail Address: MGRENDA@APPAM.ORG

FINAL STEPS

- 1. Check spelling and contact information.
- 2. Make necessary corrections:
 - Click any value in the Paper Control Panel you want to change (e.g., Primary Policy Area, Title)
 - · Edit the information and click the submit button.
- 3. Click here to print this page now.

IMPORTANT: By clicking the Conclude Submission button, you are agreeing to the following:

By submitting a proposal, authors are expected to present their work should it be accepted and placed on the program.



6. **Confirmation:** You will have the opportunity to review your paper/project submission. Please ensure that all the information listed is correct. When finished, click 'Submit' at the bottom of the screen to receive your submission confirmation.

Your paper submission has been received

Click here to print this page now.

You have submitted the following paper to APPAM California Regional Student Conference. Receipt of this notice does not guarantee that your submission was complete or free of errors.

If you require consideration in regards to the scheduling of your session, please email tstaudt@appam.org with your proposal title and number, your name and your schedule limitations. Please limit scheduling requests to reasons of great importance including religious observances, medical needs or international travel limitations.

Paper Test Title

Meghan Grenda, APPAM

After submitting your proposed paper/project, you will receive an email with the link to your submission. You may make any edits you'd like to the submission until the deadline of **January 31**st **for the California Conference and January 16**th **for the DC conference**. After that date, all submissions will be closed and edits may not be made.

PLEASE NOTE: By submitting a proposal, authors are expected to present their work should it be accepted and placed on the program. Papers/Projects and posters do not need to be complete in order to be presented at the conference.