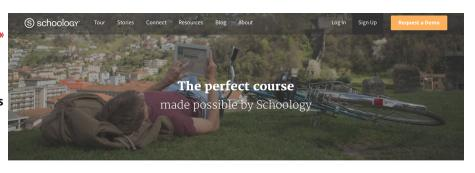


Schoology Point - #3

Parent Signup - Easy as 1, 2, 3 ...

Go to www.schoology.com and click on Sign Up*

Please note, if your son had teachers who utilized Schoology last year and you already created an account, you do not need to do this again. You should already have access to your son's course information.

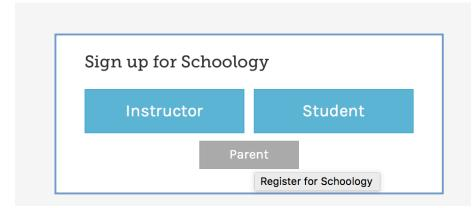


Schoology /**skoo**-luh-jee/

The only learning management system (LMS) that connects all the people content, and systems that fuel education.

2

Select the Parent button



Enter an **Access Code** provided to you from any one of your son's instructors.

Codes should look similar to the one below: **DMJY-DSMJ-87RV**

Once you enter the code and hit continue, you will get to sign up for Schoology.

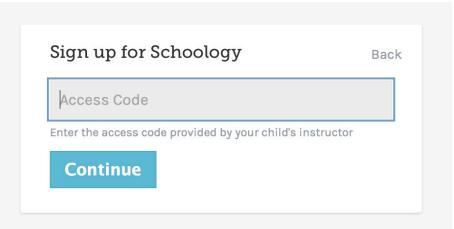
Enter your Name, email and a password of your choosing, then click register. *

* You can un-check the box to Receive periodic Schoology updates as it is not necessary.

Once registered you will have access to your son's courses.*

Please note that Schoology is still in a trial phase with many of our instructors and some instructors may still be utilizing iTunesU to share their course information with their classes. In these cases, you will see the course listed for your son, but no information will be updated.

If you are having any technical difficulties please contact Viggen Rassam at vrassam@riordanhs.org



Sign up for Schoology			ck
	DMJY-DS	MJ-87RV	
First Name		Last Name	
Email or Use	rname		
Password			
Confirm Pass	sword		
✓ Receive periodi	ic Schoology	updates	
Register	By clicking I Policy & Ter	Register, you agree to our Privacy ms	